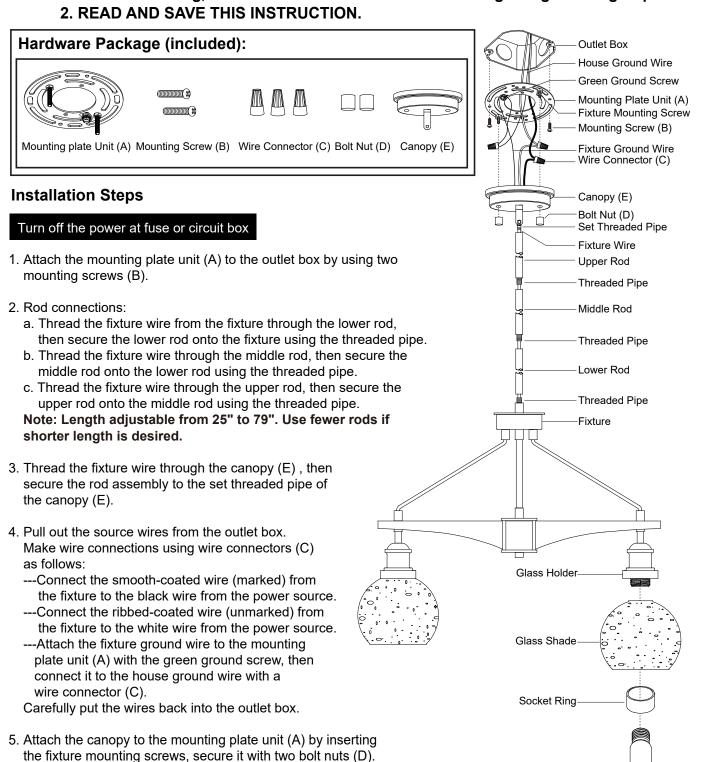
## ASSEMBLY AND INSTALLATION INSTRUCTIONS

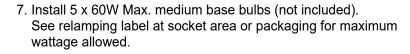
H0256

## **WARNING:** TO AVOID RISK OF ELECTRICAL SHOCK, BE SURE TO SHUT OFF POWER WHILE INSTALLING OR SERVICING THIS FIXTURE.

NOTE: 1. Before installing, consult local electrical codes for wiring and grounding requirements.



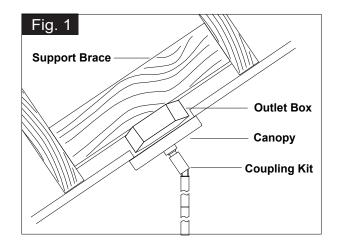
Medium Base Bulb Max.60W (not included)



6. Attach the glass shades onto the glass holders and tighten it with the socket rings.



8. Angled mounting recommended for a vaulted or angled ceiling. (See Fig. 1)



Turn on the power at fuse or circuit box

## The following parts are available for re-order if damaged or missing.

